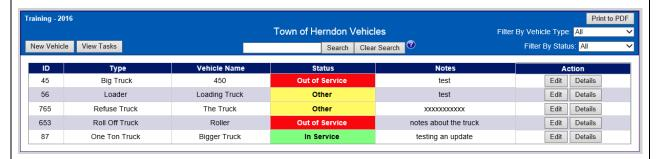
Supported Specialty WebEOC Boards

Vehicle Tracking Board (Version 1.0) Incident Independent and Dependent

Description: This board is utilized by the Town of Herndon's Public Works personnel to document their vehicles and track tasks during an incident.

Views: There are three list views for this board. One for creating, editing and deleting records. A second list view for creating and editing records and a third that can view only the information.

List View – This view lists the vehicles recorded by the Public Works Department and utilizes color coding for the vehicle status.



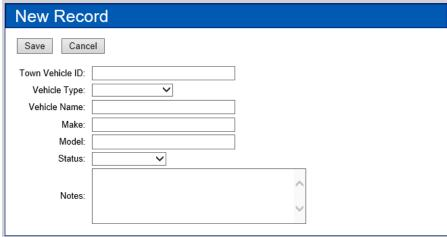
Default Features

- New Vehicle button to create a new vehicle record. (Not available on the view only list.)
- View Tasks button to view current tasks assigned to all vehicles.
- Details button to view details for the corresponding vehicle record from the list. The details section is where tasks for the vehicle may be assigned.
- Edit button to modify the corresponding vehicle record. (Not available on the view only list.)
- Color coded vehicle status to easily identify vehicles with issues.
- Search capability on the Vehicle Name and Notes.
- *Print to PDF* feature to produce a printable view without the various buttons.
- Filter (by Status and Vehicle Type) buttons to narrow the scope of records displayed.

Variations: None

Supported Specialty WebEOC Boards

Input View – This view enables recording and managing vehicle information.

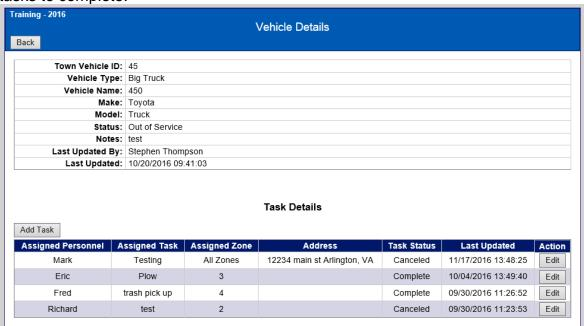


Default Features

Drop down lists to maintain data consistency

Variations: None

Details View - This view shows the vehicle information and provides an area to specify tasks to complete.



Default Features:

- Back button to go back to the list view.
- Add Task button to assign the vehicle with a task to complete.
- Edit button to modify task information.
- Color code on the Active Status choice to show all ongoing tasks for that vehicle.

Variations: None

Supported Specialty WebEOC Boards

